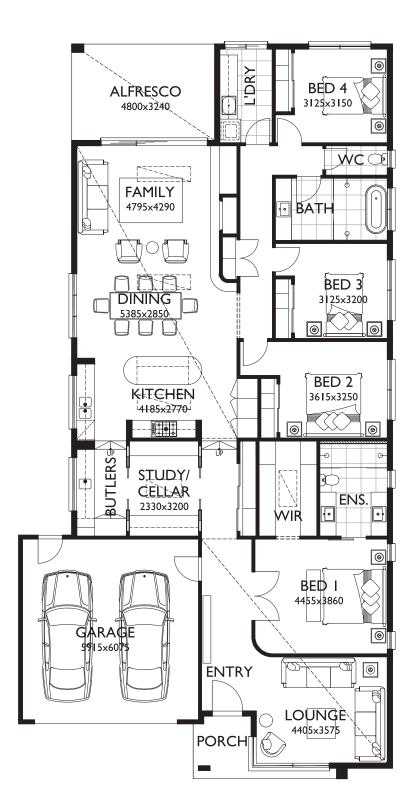
Bellbrae

Kinley Estate, 8 Gallagher Crescent, Lilydale



Bellbrae 29 As Displayed



□ 4 **□** 2 **□** 2 **□** 1 **□** 2

The luxury and sophistication of the Bellbrae 29 will have you captivated the moment you enter. A thoughtfully designed and spacious layout offers multiple living zones, including a home theatre and separate lounge, along with an open plan living, dining, and kitchen zone and alfresco. The primary suite includes a spacious walk-in robe and a lavish ensuite featuring double basins, adding to the luxurious feel of the home.

Suits lot width: I4m, lot depth: 32m

MEASUREMENTS

Total Area	268.26m ²	28.88sq
Alfresco	15.55m ²	1.67sq
Porch	5.00m ²	0.54sq
Garage	38.62m ²	4.16sq
Total Living	209.09m²	21.51sq





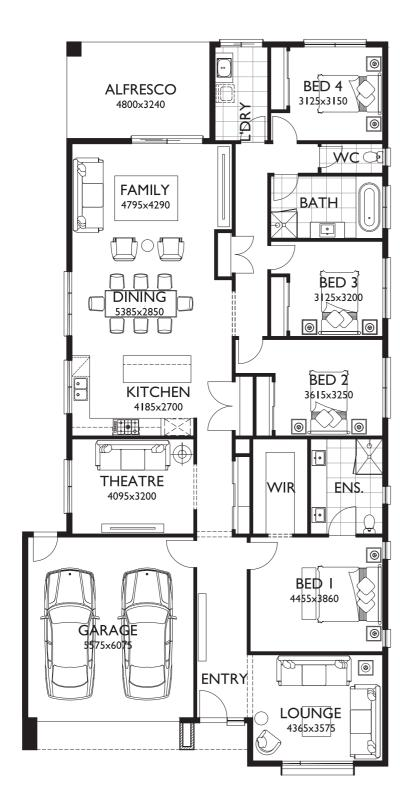













Floorplan based on the contemporary facade.

MEASUREMENTS

Total Area	272.17m ²	29.30sq
Alfresco	15.55m ²	1.67sq
Porch	10.17m²	1.09sq
Garage	36.06m ²	3.99sq
Total Living	210.39m²	22.65sq





MARQUE | Black Collection

Marque Property Group Pty Ltd

All imagery is for illustrative purposes only. Facades are subject to change depending on developers, Council and other authority requirements. Floorplan variations may occur depending on facade selected. Always refer to contract documentation and working drawings for details. Working drawings take precedence over brochure. Marque reserves the right to amend specification and price without notice. All designs are property of Marque and must not be used, reproduced, copied or varied, wholly or in part without written permission from an authorised Marque representative. Marque Property Group. Builder's Licence CDB U 50037.V1 4.12.23